ENVIRONMENTAL PRODUCT DECLARATION

as per /ISO 14025/ and /EN 15804/

Owner of the Declaration modulyss

Programme holder Institut Bauen und Umwelt e.V. (IBU

Publisher Institut Bauen und Umwelt e.V. (IBU)

Declaration number EPD-MOD-20170096-CBC1-EN

Issue date 09/06/2017 Valid to 08/06/2022


Tufted carpet tiles

with a maximum total pile weight of 1100 g/m², pile material of 100% regenerated solution dyed polyamide 6, Back2Back backing

modulyss®



www.ibu-epd.com / https://epd-online.com





General Information

modulyss [®]	Tufted carpet tiles							
	max. total pile weight 1100 g/m²,							
	pile material of 100% regenerated							
	solution dyed polyamide 6,							
	Back2Back backing							
Programme holder	Owner of the Declaration							
IBU - Institut Bauen und Umwelt e.V. Panoramastr. 1	modulyss Zevensterrestraat 21							
10178 Berlin	9240 Zele							
Germany	Belgium							
Declaration number	Declared product / Declared unit							
EPD-MOD-20170096-CBC1-EN	1 m² tufted carpet tiles with a surface pile of recycled							
	PA 6 and a Back2Back backing.							
This Declaration is based on the Product	Scope:							
Category Rules:	The manufacturer declaration applies to a group of							
Floor coverings, 07.2016 (PCR tested and approved by the SVR)	similar products with a maximum total pile weight of 1100 g/m ² .							
Issue date	The products are manufactured in the modulyss production site Zele, Belgium.							
09/06/2017	Specific LCA results of products having a lower total							
03/06/2017	pile weight can be taken from the corresponding tables							
Valid to	of the annex or can be calculated by using equation							
08/06/2022	1 given in the annex (see annex chapter: 'General							
	Information on the annex'). The result tables of the annex refer to categories of total pile weights in steps							
	of 100 g/m². The declaration is only valid in conjunction							
	with a valid GUT-/PRODIS/ license of the product.							
	The owner of the declaration shall be liable for the							
	underlying information and evidence; the IBU shall not							
	be liable with respect to manufacturer information, life cycle assessment data and evidences.							
/	Verification							
10 M. D. 222 B 225	The CEN Norm /EN 15804/ serves as the core PCR							
Wiemmanges	Independent verification of the declaration according to /ISO 14025/							
Prof. DrIng. Horst J. Bossenmayer (President of Institut Bauen und Umwelt e.V.)	internally x externally							
Lehmann –	Angela Schindle							
Dr. Burkhart Lehmann (Managing Director IBU)	Angela Schindler (Independent verifier appointed by SVR)							

Product

 $\overline{2}$

Product description / Product definition

Tufted carpet tiles having a surface pile of solution dyed polyamide 6 made of 100% recycled material and a Back2Back backing.

Back2Back backing: Bitumen based heavy backing with recycled content. Recycled content includes recycled limestone and recycled production waste 'B2B' (see more information on the website www.modulyss.com).

The percentage of the recycled content out of total weight depends on the total pile weight of the product. For a total pile weight up to 1100 g/m² the recycled content amounts to at least 66.5%. The declaration applies to a group of products with a

maximum total pile weight of 1100 g/m².

LCA results are calculated for products with the maximum total pile weight.

More specific LCA results of products having a lower total pile weight can be taken from the corresponding tables of the annex. These result tables refer to categories of total pile weights in steps of 100 g/m². The LCA results always refer to the highest total pile weight of the corresponding pile weight category. Results for similar products with any other total pile weight can be calculated by using equation 1 given in the annex (see annex chapter: 'General Information on the annex').



For the placing on the market of the product in the EU/EFTA (with the exception of Switzerland)
Regulation (EU) No. 305/2011 /CPR/ applies. The Declaration of Performance of the products taking into consideration /EN 14041/ and the CE-marking of the products can be found on the manufacturer's technical information section (www.modulyss.com).

Application

The products can be used in commercial areas. The use class as defined in /EN 1307/ can be found on the Product Information System /PRODIS/ using the /PRODIS/ registration number of the product (www.pro-dis.info) or on the manufacturer's technical information section.

Technical Data

Constructional data

Name	Value	Unit
Type of manufacture	Tufted tiles	-
Product Form	Tiles 50 cm x 50 cm	1
Secondary backing	Back2Back backing	1
Yarn type	Polyamide 6, 100% recycled	1
Total pile weight	max. 1100	g/m²
Total carpet weight	max. 5100	g/m²

Additional product properties in accordance with /EN 1307/ and performance data of the product in accordance with the Declaration of Performance with respect to its Essential Characteristics according to /EN 14041/ can be found on the Product Information System /PRODIS/ using the /PRODIS/ registration number of the product (www.pro-dis.info) or on the manufacturer's technical information section (www.modulyss.com).

Base materials / Ancillary materials

Name	Value	Unit
Polyamide 6	21.6	%
Polyester	3.5	%
Polypropylene	0.6	%
Limestone	50.0	%
Aluminiumhydroxide	5.8	%
SBR-latex/SBS-copolymer	5.1	%
Bitumen	13.0	%
Glass fibre	0.2	%
Additives	0.2	%

The products are registered in the GUT-/PRODIS/ Information System. The /PRODIS/ system ensures the compliance with limitations of various chemicals and VOC-emissions and a ban on use of all substances that are listed as 'Substances of Very High Concern' (SVHC) under /REACH/.

Reference service life

A calculation of the reference service life according to /ISO 15686/ is not possible.

The service life of textile floor coverings strongly depends on the correct installation taking into account the declared use classification and the adherence to cleaning and maintenance instructions.

A minimum service life of 10 years can be assumed, technical service life can be considerably longer.

LCA: Calculation rules

Declared Unit

Name	Value	Unit
Declared unit	1	m ²
Conversion factor to 1 kg	0.20	m²/kg
Mass reference	5.10	kg/m²

The declared unit refers to 1 m² produced textile floor covering. Output of module A5 'Assembly' is 1 m² installed textile floor covering.

System boundary

Type of EPD: Cradle-to-grave

System boundaries of modules A, B, C, D:

A1-A3 Production:

Energy supply and production of the basic material, processing of secondary material, auxiliary material, transport of the material to the manufacturing site, emissions, waste water treatment, packaging material and waste processing up to the landfill disposal of residual waste (except radioactive waste). Benefits for generated electricity and steam due to the incineration of production waste are aggregated.

A4 Transport:

Transport of the packed textile floor covering from factory gate to the place of installation.

A5 Installation:

Installation of the textile floor covering, processing of installation waste and packaging waste up to the landfill disposal of residual waste (except radioactive waste), the production of the amount of carpet that occurs as installation waste including its transport to the place of installation.

Generated electricity and steam due to the incineration of waste are listed in the result table as exported energy.

Preparing of the floor and auxiliary materials (adhesives, fixing agents, PET connectors) are beyond the system boundaries and not taken into account.

B1 Use:

Indoor emissions during the use stage. After the first year, no product related VOC emissions are relevant due to known VOC decay curves of the product.

B2 Maintenance:

Cleaning of the textile floor covering for a period of 1 year:



Vacuum cleaning – electricity supply Wet cleaning – electricity, water consumption, production of the cleaning agent, waste water treatment

The declared values in this module have to be multiplied by the assumed service life of the floor covering in the building in question (see annex, chapter 'General information on use stage').

B3 - B7:

The modules are not relevant and therefore not declared.

C1 De-construction:

The floor covering is de-constructed manually and no additional environmental impact is caused.

C2 Transport:

Transport of the carpet waste to a landfill, to the municipal waste incineration plant (MWI) or to the waste collection facility for recycling.

C3 Waste processing:

C3-1: Landfill disposal need no waste processing.

C3-2: Impact from waste incineration (plant with R1>0.1), generated electricity and steam are listed in

the result table as exported energy. C3-3: Collection of the carpet waste, waste processing (granulating).

C4 Disposal

C4-1: Impact from landfill disposal,

C4-2: The carpet waste leaves the system in module C3-2.

C4-3: The pre-processed carpet waste leaves the system in module C3-3

D Recycling potential:

D-A5: Benefits for generated energy due to incineration of packaging and installation waste (incineration plant with R1 > 0.6),

D-1: Benefits for generated energy due to landfill disposal of carpet waste at the end-of-life.

D-2: Benefits for generated energy due to incineration of carpet waste at the end-of-life (incineration plant with R1 > 0.6).

D-3: Benefits for saved fossil energy and saved inorganic material due to recovery of the carpet in a cement plant at the end-of-life, transport from the reprocessing plant to the cement kiln.

Comparability

Basically, a comparison or an evaluation of EPD data is only possible if all the data sets to be compared were created according to /EN 15804/ and the building context, respectively the product-specific characteristics of performance, are taken into account.

Background data are taken from the /GaBi database 2017/, service pack 33 and from the /ecoinvent 3.3/ database.

LCA: Scenarios and additional technical information

The following information refer to the declared modules and are the basis for calculations or can be used for further calculations. The indicated values refer to the declared functional unit of all products with a total pile weight up to 1100 g/m². Specific information on products having a lower total pile weight can be taken from the annex.

Transport to the construction site (A4)

Transport to the construction site (~~,	
Name	Value	Unit
Litres of fuel (truck, EURO 0-5 mix)	0.0102	l/100km
Transport distance	700	km
Capacity utilisation (including empty runs)	85	%

Installation in the building (A5)

Name	Value	Unit
Material loss	0.15	kg

Packaging waste and installation waste are considered to be incinerated in a municipal waste incineration plant.

Preparation of the floor and auxiliaries (adhesives, fixing agents, PET connectors, etc.) are not taken into account.

Name	Value	Unit
Maintenance cycle (wet cleaning)	1.5	1/year
Maintenance cycle (vacuum cleaning)	208	1/year
Water consumption (wet cleaning)	0.004	m³
Cleaning agent (wet cleaning)	0.09	kg
Electricity consumption	0.314	kWh

Further information on cleaning and maintenance see www.modulyss.com

End of Life (C1-C4)

Three different end-of-life scenarios are declared and the results are indicated separately in module C. Each scenario is calculated as a 100% scenario.

Scenario 1: 100% landfill disposal

Scenario 2: 100% municipal waste incineration (MWI)

with R1>0.6

Scenario 3: 100% recycling in the cement industry

If combinations of these scenarios have to be calculated this should be done according to the following scheme:

EOL-impact = x% impact (Scenario 1)

+ y% impact (Scenario 2)

+ z% impact (Scenario 3)

Maintenance (B2)

Indication per m² floor covering and per year (see annex, chapter 'General Information on use stage')



5

Name	Value	Unit
Collected as mixed construction waste (scenario 1 and 2)	5.1	kg
Collected separately (scenario 3)	5.1	kg
Landfilling (scenario 1)	5.1	kg
Energy recovery (scenario 2)	5.1	kg
Energy recovery (scenario 3)	2.24	kg
Recycling (scenario 3)	2.86	kg

Reuse, recovery and/or recycling potentials (D), relevant scenario information

Recovery or recycling potentials due to the three endof-life scenarios (module C) are indicated separately.

Recycling in the cement industry (scenario 3) /VDZ e.V./

The organic material of the carpet is used as secondary fuel in a cement kiln. It mainly substitutes for lignite (61.9%), hard coal (26.8%) and petrol coke (11.3%).

The inorganic material is substantially integrated in the cement clinker and substitutes for original material input.



LCA: Results

The results are valid for all declared products with a maximum total pile weight of 1100 g/m².

LCA results for product groups having a lower total pile weight can be taken from the corresponding tables of the annex. The LCA results always refer to the highest total pile weight of the corresponding pile weight category. Results for similar products with any other total pile weight can be calculated by using equation 1 given in the annex (see annex chapter: 'General Information on the annex').

The declared result figures in module B2 have to be multiplied by the assumed service life (in years) of the floor covering in the building under consideration (see annex, chapter 'General Information on use stage').

Information on un-declared modules:

Modules B3 - B7 are not relevant during the service life of the carpet and are therefore not declared. Modules C1, C3/1 and C4/2 cause no additional impact (see "LCA: Calculation rules") and are therefore not declared. Module C2 represents the transport for scenarios 1, 2 and 3. Column D represents module D/A5. The CML characterisation factors version April 2015 are applied.

THE	The Civil characterisation factors version April 2015 are applied.															
DESC	RIPT	ION O	F THE	SYST	EM B	OUND	ARY (X = IN	CLUD	ED IN	LCA; I	MND =	MOD	JLE N	OT DE	CLARED)
PRODUCT STAGE CONSTRUCT ON PROCESS STAGE				OCESS		USE STAGE						END OF LIFE STAGE				BENEFITS AND LOADS BEYOND THE SYSTEM BOUNDARIES
Raw material supply	Transport	Manufacturing	Transport from the gate to the site	Assembly	nse	Maintenance	Repair	Replacement	Refurbishment	Operational energy use	Operational water use	De-construction demolition	Transport	Transport Waste processing Disposal		Reuse- Recovery- Recycling- potential
A 1	A2	А3	A4	A5	B1	B2	В3	B4	B5	В6	В7	C1	C2	С3	C4	D
X	Х	Х	Х	Х	Х	Х	MND	MND	MND	MND	MND	MND	Х	Х	Х	Х

RESI	RESULTS OF THE LCA - ENVIRONMENTAL IMPACT: 1 m² floorcovering													
Param eter	Unit	A1-A3	A4	A 5	B1	B2	C2	C3/2	C3/3	C4/1	D	D/1	D/2	D/3
GWP	[kg CO ₂ -Eq.]	8.23E+0	2.13E-1	6.52E-1	0.00E+0	3.32E-1	1.18E-2	6.15E+0	3.14E-2	3.65E-1	-1.63E-1	0.00E+0	-2.86E+0	-5.79E-1
ODP	[kg CFC11-Eq.]	5.26E-8	7.14E-14	1.54E-9	0.00E+0	1.26E-8	3.97E-15	2.11E-12	1.40E-12	8.97E-13	-3.05E-12	0.00E+0	-5.33E-11	-1.51E-11
AP	[kg SO ₂ -Eq.]	2.21E-2	8.95E-4	8.26E-4	0.00E+0	1.34E-3	4.98E-5	3.76E-3	8.99E-5	1.01E-3	-2.52E-4	0.00E+0	-4.42E-3	-2.25E-3
EP	[kg (PO ₄) ³ -Eq.]	6.07E-3	2.23E-4	2.20E-4	0.00E+0	3.21E-4	1.24E-5	9.40E-4	8.13E-6	1.00E-3	-2.66E-5	0.00E+0	-4.67E-4	-2.35E-4
POCP	[kg ethene-Eq.]	1.81E-3	-3.65E-4	5.12E-5	6.29E-5	1.62E-4	-2.03E-5	2.43E-4	5.74E-6	1.15E-4	-2.41E-5	0.00E+0	-4.22E-4	-2.89E-4
ADPE	[kg Sb-Eq.]	6.79E-6	1.71E-8	2.09E-7	0.00E+0	1.14E-6	9.52E-10	2.22E-7	1.26E-8	7.56E-8	-3.12E-8	0.00E+0	-5.46E-7	-2.19E-7
ADPF	[MJ]	1.46E+2	2.94E+0	4.50E+0	0.00E+0	6.89E+0	1.64E-1	3.06E+0	3.36E-1	5.24E+0	-2.28E+0	0.00E+0	-4.01E+1	-8.18E+1

GWP = Global warming potential; ODP = Depletion potential of the stratospheric ozone layer; AP = Acidification potential of land and water; EP = Caption Eutrophication potential; POCP = Formation potential of tropospheric ozone photochemical oxidants; ADPE = Abiotic depletion potential for non-fossil resources; ADPF = Abiotic depletion potential for fossil resources

RESULTS OF THE LCA - RESOURCE USE: 1 m² floorcovering

Parameter	Unit	A1-A3	A4	A5	B1	B2	C2	C3/2	C3/3	C4/1	D	D/1	D/2	D/3
PERE	[MJ]	4.19E+1	1.48E-1	1.25E+0	0.00E+0	9.87E-1	8.24E-3	4.25E-1	1.88E-1	3.99E-1	-4.11E-1	0.00E+0	-7.19E+0	-5.71E-1
PERM	[MJ]	0.00E+0	0.00E+0	0.00E+0	0.00E+0	0.00E+0	0.00E+0	0.00E+0						
PERT	[MJ]	4.19E+1	1.48E-1	1.25E+0	0.00E+0	9.87E-1	8.24E-3	4.25E-1	1.88E-1	3.99E-1	-4.11E-1	0.00E+0	-7.19E+0	-5.71E-1
PENRE	[MJ]	1.07E+2	2.95E+0	4.68E+0	0.00E+0	8.05E+0	1.64E-1	4.73E+1	4.44E+1	5.45E+0	-2.75E+0	0.00E+0	-4.83E+1	-8.23E+1
PENRM	[MJ]	4.39E+1	0.00E+0	0.00E+0	0.00E+0	0.00E+0	0.00E+0	-4.39E+1	-4.39E+1	0.00E+0	0.00E+0	0.00E+0	0.00E+0	0.00E+0
PENRT	[MJ]	1.51E+2	2.95E+0	4.68E+0	0.00E+0	8.05E+0	1.64E-1	3.43E+0	5.51E-1	5.45E+0	-2.75E+0	0.00E+0	-4.83E+1	-8.23E+1
SM	[kg]	3.65E+0	0.00E+0	1.07E-1	0.00E+0	0.00E+0	0.00E+0	0.00E+0	0.00E+0	0.00E+0	0.00E+0	0.00E+0	0.00E+0	2.86E+0
RSF	[MJ]	0.00E+0	0.00E+0	0.00E+0	0.00E+0	0.00E+0	0.00E+0	0.00E+0						
NRSF	[MJ]	0.00E+0	0.00E+0	0.00E+0	0.00E+0	0.00E+0	0.00E+0	7.91E+1						
FW	[m³]	1.12E+0	2.74E-4	3.40E-2	0.00E+0	4.25E-3	1.53E-5	2.14E-2	2.68E-4	1.30E-5	-5.87E-4	0.00E+0	-1.03E-2	-7.41E-3

PERE = Use of renewable primary energy excluding renewable primary energy resources used as raw materials; PERM = Use of renewable primary energy resources; penke = Use of non-renewable primary energy resources; penke = Use of non-renewable primary energy excluding non-renewable primary energy resources used as raw materials; penker = Total use of non-renewable primary energy resources; SM = Use of secondary material; RSF = Use of renewable secondary fuels; NRSF = Use of non-renewable secondary fuels; FW = Use of net fresh water

RESULTS OF THE LCA – OUTPUT FLOWS AND WASTE CATEGORIES:

1 m² floorcovering

6

Parameter	Unit	A1-A3	A4	A 5	B1	B2	C2	C3/2	C3/3	C4/1	D	D/1	D/2	D/3
HWD	[kg]	3.43E-3	1.55E-7	1.00E-4	0.00E+0	1.13E-9	8.62E-9	1.96E-8	2.24E-10	2.11E-8	-6.65E-10	0.00E+0	-1.17E-8	-3.02E-9
NHWD	[kg]	2.75E-1	2.25E-4	5.08E-2	0.00E+0	8.17E-3	1.26E-5	1.27E+0	3.63E-4	5.09E+0	-9.74E-4	0.00E+0	-1.71E-2	-1.41E-1
RWD	[kg]	1.66E-3	4.02E-6	5.65E-5	0.00E+0	3.81E-4	2.24E-7	1.49E-4	8.58E-5	8.25E-5	-1.88E-4	0.00E+0	-3.28E-3	-1.90E-4
CRU	[kg]	0.00E+0	0.00E+0	0.00E+0	0.00E+0	0.00E+0	0.00E+0	0.00E+0	0.00E+0	0.00E+0	0.00E+0	0.00E+0	0.00E+0	0.00E+0
MFR	[kg]	1.39E-2	0.00E+0	4.08E-4	0.00E+0	0.00E+0	0.00E+0	0.00E+0	2.86E+0	0.00E+0	0.00E+0	0.00E+0	0.00E+0	0.00E+0
MER	[kg]	0.00E+0	0.00E+0	0.00E+0	0.00E+0	0.00E+0	0.00E+0	0.00E+0	2.24E+0	0.00E+0	0.00E+0	0.00E+0	0.00E+0	0.00E+0
EEE	[MJ]	0.00E+0	0.00E+0	5.38E-1	0.00E+0	0.00E+0	0.00E+0	9.41E+0	0.00E+0	0.00E+0	0.00E+0	0.00E+0	0.00E+0	0.00E+0
EET	[MJ]	0.00E+0	0.00E+0	1.28E+0	0.00E+0	0.00E+0	0.00E+0	2.25E+1	0.00E+0	0.00E+0	0.00E+0	0.00E+0	0.00E+0	0.00E+0
111	MD - 11-			d. NII I	MD - Na			d:	DWD - D				DII - 0	

HWD = Hazardous waste disposed; NHWD = Non-hazardous waste disposed; RWD = Radioactive waste disposed; CRU = Components

Caption for re-use; MFR = Materials for recycling; MER = Materials for energy recovery; EEE = Exported electrical energy; EEE = Exported thermal energy



Not all of the life cycle inventories applied in this study support the methodological approach for the waste and water indicators. The data are based on publications of industry. The indicators for waste and water of the system are evaluated, but contain a higher degree of uncertainty.

References

Institut Bauen und Umwelt

Institut Bauen und Umwelt e.V., Berlin(pub.): Generation of Environmental Product Declarations (EPDs);

General Principles

for the EPD range of Institut Bauen und Umwelt e.V. (IBU), 2013/04 www.ibu-epd.de

/ISO 14025/

DIN EN /ISO 14025:2011-10/, Environmental labels and declarations — Type III environmental declarations — Principles and procedures

/EN 15804/

/EN 15804:2012-04+A1 2013/, Sustainability of construction works — Environmental Product Declarations — Core rules for the product category of construction products

PCR Part A

Institut Bauen und Umwelt e.V., Berlin (pub.): Product Category Rules for Construction Products from the range of Environmental Product Declarations of Institut Bauen und Umwelt (IBU), Part A: Calculation Rules for the Life Cycle Assessment and Requirements on the Background Report, V1.5 August 2016 www.bau-umwelt.de

PCR Part B

Institut Bauen und Umwelt e.V., Berlin (pub.):
Product Category Rules for Construction Products
from the range of Environmental Product Declarations
of Institut Bauen und Umwelt (IBU),
Part B: Requirements on the EPD for floor coverings,
V1.4, September 2016
www.bau-umwelt.de

EN 1307

DIN EN 1307: 2014+A1:2016: Textile floor coverings - Classification

EN 14041

DIN EN 14041: 2008-05: Resilient, textile and laminate floor coverings - Essential characteristics

ISO 10874

DIN EN ISO 10874:2012-04: Resilient, textile and laminate floor coverings - Classification

EN 13501-1

DIN EN 13501-1:2010-01: Fire classification of construction products and building elements - Part 1: Classification using data from reaction to fire tests

ISO 15686

ISO 15686: Buildings and constructed assets -Service life planning

ISO 15686-1: 2011-05: Part 1: General principles and framework

ISO 15686-2: 2012-05: Part 2: Service life prediction procedures

ISO 15686-7: 2006-03: Part 7: Performance evaluation for feedback of service life data from practice ISO 15686-8: 2008-06: Part 8: Reference service life and service-life estimation

VDZ e.V.

Umweltdaten der deutschen Zementindustrie 2015

CPR

Construction Producs Regulation, Regulation (EU) No 305/2011 of the European Parliament and of the Council of 9 March 2011

PRODIS

Product Information System (PRODIS) of the European Carpet Industry, Gemeinschaft umweltfreundlicher Teppichboden e.V (GUT) and European Carpet and Rug Association (ECRA), http://www.pro-dis.info

REACH

Regulation concerning the Registration, Evaluation, Authorisation and Restriction of Chemicals (REACH), establishing a European Chemicals Agency (ECHA), European Union Regulation No 1907/2006, June 2017,

GaBi database 2017

GaBi Software-System and Database for Life Cycle Engeneering, thinkstep AG, Leinfelden-Echterdingen, service pack 33, 2017

ecoinvent 3.3

ecoinvent, Zurich, Switzerland, Database Version 3.3 15th August 2016

Institut Bauen und Umwelt e.V.	Publisher Institut Bauen und Umwelt e.V. Panoramastr. 1 10178 Berlin Germany	Tel Fax Mail Web	+49 (0)30 3087748- 0 +49 (0)30 3087748- 29 info@ibu-epd.com www.ibu-epd.com
Institut Bauen und Umwelt e.V.	Programme holder Institut Bauen und Umwelt e.V. Panoramastr 1 10178 Berlin Germany	Tel Fax Mail Web	+49 (0)30 - 3087748- 0 +49 (0)30 - 3087748 - 29 info@ibu-epd.com www.ibu-epd.com
GUT ON AND HALLES	Author of the Life Cycle Assessment Gemeinschaft umweltfreundlicher Teppichboden (GUT) e.V. Schönebergstraße 2 52068 Aachen Germany	Tel Fax Mail Web	+49 (0)241 96843 410 +49 (0)241 96843 400 mail@gut-ev.de www.gut-ev.org
modu lyss [°]	Owner of the Declaration modulyss Zevensterrestraat 21 9240 Zele Belgium	Tel Fax Mail Web	+32 (0)52 45 72 11 +32 (0)52 44 90 99 info@modulyss.com www.modulyss.com

to the

ENVIRONMENTAL PRODUCT DECLARATION

as per ISO 14025 and EN 15804

Owner of the Declaration modulyss

Programme holder Institut Bauen und Umwelt e.V. (IBU)

Publisher Institut Bauen und Umwelt e.V. (IBU)

Declaration number EPD-MOD-20170096-CBC1-EN

Issue date 09.06.2017 Valid to 08.06.2022


Tiles

with a maximum pile weight of 1100g/m² pile material 100% regenerated polyamide 6, solution dyed Back2Back backing

modulyss

www.bau-umwelt.com / https://epd-online.com







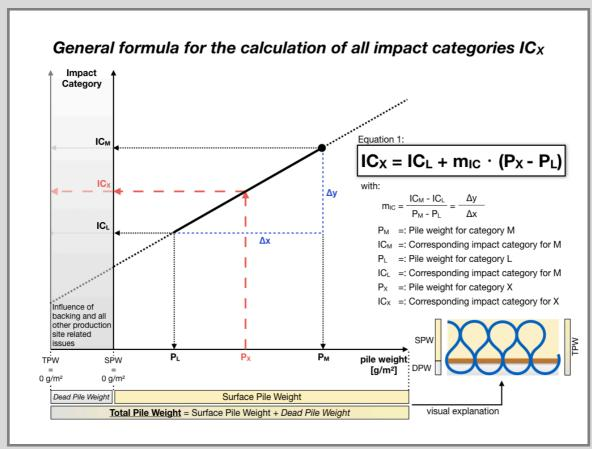
General Information on the annex

The EPD document is valid for all products with a total pile weight lower or equal to the declared maximum pile weight of 1100 g/m².

This annex provides calculated LCA results for a fixed set of structurally identical products with lower total pile weights in intervals of 100 g/m².

As, for all impact categories and all modules (A-D), LCA results show a linear correlation with the total pile weight, it is also possible to calculate LCA results for any product with a total pile weight P_x different from those already mentioned in the annex.

LCA results can be calculated by using general 'equation 1', as shown in the graph below.



Graph 1: General formula for the calculation of all impact categories ICx.

The following table gives the definition of pile weight categories used in this annex:

Category	L	X ₁	X ₂	X _n	M
max. pile weight per category	lowest pile weight, as declared in the annex	L + 100 g/m²	X ₁ + 100 g/m ²	X _{n-1} + 100 g/m ²	max. pile weight, as declared in the EPD

1



General Information on use stages B1 to B7

LCA results indicate environmental impacts resulting from use stage B1 to B7.

For textile floor coverings only modules B1 (use) and B2 (maintenance) are taken into account. Modules B3 (repair), B4 (replacement), B5 (refurbishment), B6 (operational energy use) and B7 (operational water use) are not relevant during the service life of textile floor coverings.

Module B1 'use' includes emissions to the indoor air during the use stage. Relevant emissions only occur in the first year of life (see LCA: Calculation rules).

Module B2 'maintenance' includes cleaning procedures.

Reference service life (RSL)

The actual service life of textile floor coverings depends on a wide range of various impact factors such as the allocation of the application area to the use class, maintenance, intensity of use and most often fashion and building related aspects. Therefore, technical service life cannot be defined for textile floor coverings.

Total environmental impacts from module B2

Total environmental impacts have to be calculated by taking into account the service life of textile floor coverings. Therefore, the assumed real life (ARSL) has to be used for the calculation of total environmental impacts taking into account the expected use conditions (see RSL). Module B2 (maintenance) is depending on the service life.

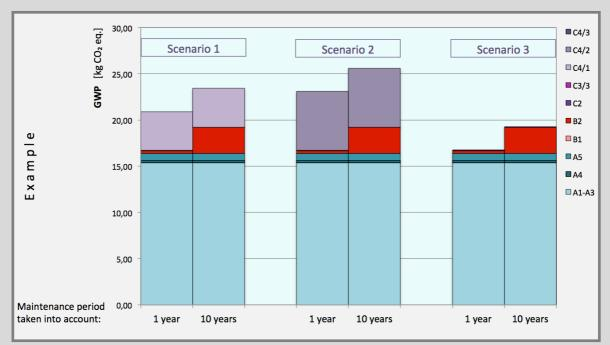
Values for module B2 given in the result tables are indicated for the period of one year. They have to be multiplied by the ARSL of the textile floor covering taking into account building related aspects.

The influence of the maintenance period on the Global Warming Potential (GWP) of the whole life cycle of a textile floor covering - differentiated for 3 end-of-life scenarios - is illustrated in the graph below.

3 end-of-life scenarios:

Scenario 1: 100 % Landfill disposal

Scenario 2: 100 % Municipal waste incineration Scenario 3: 100 % Recycling in the cement industry



Graph 2: Global Warming Potential (GWP) - aggregation of module A to module C - taking into account a maintenance period of 1 year compared to a maintenance period of 10 years - for the three declared end-of-life scenarios.



1. Information on products with a total pile weight of max. 900 g/m²

Product description

Name	Value	Unit
Type of manufacture	tufted tiles	-
Yarn type	100% regenerated polyamide 6, solution dyed	-
Max. total pile weight	900	g/m²
Secondary backing	Back2Back backing	-
Product Form	tiles 50 cm x 50 cm	
Max. total carpet weight	4900	g/m²

Base materials / Ancillary materials

Name	Value for category	Unit
Polyamide 6	18,4	%
Polyester	3,6	%
Polypropylene	0,6	%
Limestone	52,1	%
Aluminiumhydroxide	6,0	%
SBR-Latex	5,3	%
Bitumen	13,5	%
Glass fibre	0,2	%
Additives	0,3	%
Recycled content out of total weight	65	%

LCA: Declared Unit

Name	Value for category				
Declared unit	1,0	m²			
Conversion factor to 1 kg	0,20	m²/kg			
Mass reference	4,9	kg/m²			

LCA: Scenarios and additional technical information

All indicated values refer to the declared functional unit

Transport to the construction site (A4)

Name	Value for category	Unit
Litres of fuel (truck, EURO 0-5 mix)	0,0098	m²
Transport distance	700	m²/kg
Capacity utilisation (including empty runs)	85	kg/m²

Installation in the building (A5)

Name	Value for category	Unit
Material lost	0,15	kg

Maintenance (B2)

Indication per m² and year

Name	Value for category	Unit
Maintenance cycle (wet cleaning)	1,5	1/year
Maintenance cycle (vacuum cleaning)	208	1/year
Water consumption (wet cleaning)	0,004	m³
Cleaning agent (wet cleaning)	0,09	kg
Electricity consumption	0,314	kWh

End of Life (C1-C4)

Name	Value for category	Unit
Collected as mixed construction waste (scenario 1 and 2)	4,90	kg/m ²
Collected separately (scenario 3)	4,90	kg/m ²
Landfilling (scenario 1)	4,90	kg/m ²
Energy recovery (scenario 2)	4,90	kg/m ²
Energy recovery (scenario 3)	2,04	kg/m²
Recycling (scenario 3)	2,86	kg/m ²

3



LCA: Results for products with a maximum total pile weight of 900 g/m²

The declared result figures in module B2 have to be multiplied by the assumed service time (in years) of the floor covering in the building considered (see chapter: 'General Information on use stages B1 to B7').

Information on un-declared modules:

Modules B3 - B7 are not relevant during the service life of the carpet and are therefore not declared.

Modules C1, C3/1, C4/2 and C4/3 cause no additional impact and are therefore not declared.

Module C2 represents the transport for scenarios 1, 2 and 3.

Description of the system boundary

(X = Included in LCA: MDN = Module not declared)

State of production	State of construction phase	State of use End of life state		Credits and loads after life	
X X Transport X X X X X X X X X X X X X X X X X X X	X Y delivery X Y Table 1 installation	x x x maintenance □	Stop of use / demolition Stop of use / demo	x □ reuse, recovery and recycling potential	

Results of the LCA - Environmental impact: 1 m² floor covering

Para- meter	Unit	A1-A3	A4	A5	B1	B2	C2	C3/2	C3/3	C4/1	D/A5	D/1	D/2	D/3
GWP	[kg CO2-eq]	7,23E+00	2,05E-01	6,09E-01	0,00E+00	3,32E-01	1,13E-02	5,69E+00	3,02E-02	3,51E-01	-1,56E-01	0,00E+00	-2,62E+00	-5,40E-01
ODP	[kg CFC11-eq]	4,40E-08	6,87E-14	1,29E-09	0,00E+00	1,26E-08	3,82E-15	2,03E-12	1,34E-12	8,62E-13	-2,91E-12	0,00E+00	-4,87E-11	-1,50E-11
AP	[kg SO2-eq]	1,91E-02	8,61E-04	7,21E-04	0,00E+00	1,34E-03	4,79E-05	3,21E-03	8,64E-05	9,70E-04	-2,41E-04	0,00E+00	-4,04E-03	-2,11E-03
EP	[kg PO4)3-eq]	5,11E-03	2,14E-04	1,87E-04	0,00E+00	3,21E-04	1,19E-05	7,97E-04	7,81E-06	9,61E-04	-2,54E-05	0,00E+00	-4,27E-04	-2,20E-04
POCP	[kg ethen-eq]	1,62E-03	-3,51E-04	4,49E-05	6,29E-05	1,62E-04	-1,95E-05	2,10E-04	5,51E-06	1,11E-04	-2,30E-05	0,00E+00	-3,86E-04	-2,71E-04
ADPE	[kg Sb-eq]	6,23E-06	1,64E-08	1,92E-07	0,00E+00	1,14E-06	9,15E-10	2,17E-07	1,21E-08	7,26E-08	-2,98E-08	0,00E+00	-4,99E-07	-2,15E-07
ADPF	[MJ]	1,35E+02	2,83E+00	4,17E+00	0,00E+00	6,89E+00	1,57E-01	2,85E+00	3,23E-01	5,03E+00	-2,18E+00	0,00E+00	-3,67E+01	-7,53E+01

GWP = Global warming potential; ODP = Depletion potential of the stratospheric ozone layer; AP = Acidification potential of land and water; EP = Eutrophication potential; POCP = Formation potential of tropospheric ozone photochemical oxidants; ADPE = Abiotic depletion potential for non-fossil resources; ADPF = Abiotic depletion potential for fossil resources



Results of the LCA - Resource use: 1 m² floor covering

Para- meter	Unit	A1-A3	A4	A5	B1	B2	C2	C3/2	C3/3	C4/1	D/A5	D/1	D/2	D/3
PERE	[MJ]	3,78E+01	1,42E-01	1,13E+00	0,00E+00	9,87E-01	7,92E-03	4,07E-01	1,81E-01	3,83E-01	-3,92E-01	0,00E+00	-6,56E+00	-5,39E-01
PERM	[MJ]	0,00E+00	0,00E+00	0,00E+00	0,00E+00	0,00E+00	0,00E+00	0,00E+00						
PERT	[MJ]	3,78E+01	1,42E-01	1,13E+00	0,00E+00	9,87E-01	7,92E-03	4,07E-01	1,81E-01	3,83E-01	-3,92E-01	0,00E+00	-6,56E+00	-5,39E-01
PENRE	[MJ]	9,57E+01	2,84E+00	4,33E+00	0,00E+00	8,05E+00	1,58E-01	4,71E+01	4,44E+01	5,24E+00	-2,63E+00	0,00E+00	-4,42E+01	-7,58E+01
PENRM	[MJ]	4,39E+01	0,00E+00	0,00E+00	0,00E+00	0,00E+00	0,00E+00	-4,39E+01	-4,39E+01	0,00E+00	0,00E+00	0,00E+00	0,00E+00	0,00E+00
PENRT	[MJ]	1,40E+02	2,84E+00	4,33E+00	0,00E+00	8,05E+00	1,58E-01	3,21E+00	5,30E-01	5,24E+00	-2,63E+00	0,00E+00	-4,42E+01	-7,58E+01
SM	[kg]	3,44E+00	0,00E+00	1,01E-01	0,00E+00	0,00E+00	0,00E+00	0,00E+00	0,00E+00	0,00E+00	0,00E+00	0,00E+00	0,00E+00	2,86E+00
RSF	[MJ]	0,00E+00	0,00E+00	0,00E+00	0,00E+00	0,00E+00	0,00E+00	0,00E+00						
NRSF	[MJ]	0,00E+00	0,00E+00	0,00E+00	0,00E+00	0,00E+00	0,00E+00	7,27E+01						
FW	[m³]	9,19E-01	2,63E-04	2,81E-02	0,00E+00	4,25E-03	1,47E-05	2,03E-02	2,57E-04	1,25E-05	-5,60E-04	0,00E+00	-9,40E-03	-6,84E-03

PERE = Use of renewable primary energy excluding renewable primary energy resources used as raw materials; PERM = Use of renewable primary energy resources used as raw materials; PERM = Use of renewable primary energy resources used as raw materials; PERM = Use of renewable primary energy resources used as raw materials; PERM = Use of non-renewable primary energy resources used as raw materials; PENRM = Use of non-renewable primary energy resources used as raw materials; PENRM = Use of non-renewable primary energy resources; SM = Use of secondary material; RSF = Use of renewable secondary fuels; NRSF = Use of non-renewable secondary fuels; FW = Use of net fresh water

Results of the LCA - Output flows and waste categories: 1 m² floor covering

Para- meter	Unit	A1-A3	A4	A5	B1	B2	C2	C3/2	C3/3	C4/1	D/A5	D/1	D/2	D/3
HWD	[kg]	2,81E-03	1,49E-07	8,19E-05	0,00E+00	1,13E-09	8,28E-09	1,95E-08	2,15E-10	2,03E-08	-6,35E-10	0,00E+00	-1,07E-08	-2,49E-09
NHWD	[kg]	2,66E-01	2,16E-04	5,05E-02	0,00E+00	8,17E-03	1,21E-05	1,27E+00	3,49E-04	4,89E+00	-9,30E-04	0,00E+00	-1,56E-02	-1,41E-01
RWD	[kg]	1,58E-03	3,87E-06	5,40E-05	0,00E+00	3,81E-04	2,15E-07	1,43E-04	8,24E-05	7,93E-05	-1,79E-04	0,00E+00	-2,99E-03	-1,80E-04
CRU	[kg]	0,00E+00	0,00E+00	0,00E+00	0,00E+00									
MFR	[kg]	1,16E-02	0,00E+00	3,41E-04	0,00E+00	0,00E+00	0,00E+00	0,00E+00	2,86E+00	0,00E+00	0,00E+00	0,00E+00	0,00E+00	0,00E+00
MER	[kg]	0,00E+00	2,04E+00	0,00E+00	0,00E+00	0,00E+00	0,00E+00	0,00E+00						
EEE	[MJ]	0,00E+00	0,00E+00	5,13E-01	0,00E+00	0,00E+00	0,00E+00	8,59E+00	0,00E+00	0,00E+00	0,00E+00	0,00E+00	0,00E+00	0,00E+00
EET	[MJ]	0,00E+00	0,00E+00	1,22E+00	0,00E+00	0,00E+00	0,00E+00	2,06E+01	0,00E+00	0,00E+00	0,00E+00	0,00E+00	0,00E+00	0,00E+00

HWD = Hazardous waste disposed; NHWD = Non-hazardous waste disposed; RWD = Radioactive waste disposed; CRU = Components for re-use; MFR = Materials for recycling; MER = Materials for recycling; MER = Materials for energy recovery; EEE = Exported electrical energy; EEE = Exported thermal energy